

Software Options Overview

Firmware Options for the TSD and TSP drive series

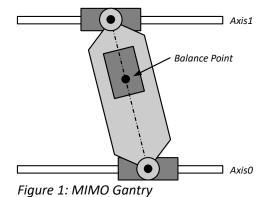
Enhance the standard firmware of the TSD and TSP drives with software options.

Table of Contents

1	GY – MIMO Gantry Control1		XC – Eccentricity Compensation2	
2	PU – Pulsing Unit2		Revision History3	

1 GY – MIMO Gantry Control

Enables 100kHz MIMO gantry control with decoupled linear position and yaw displacement loops. Stiff and soft gantry setups are supported. More information is available in the Application Note AN139. This option is exclusively available for the TSD series.



Document SWTO_SoftwareOptions_EP

Version 002, 2023-04-27 Source Q:\doc\Software\SWTO\

Destination T:\doc\Software

Owner sm

www.triamec.com



2 PU - Pulsing Unit

Enables high frequency, position based, pulse generation functionality for Option Module Encoders EN and EH. More information is available in the Application Note AN152.

This option is available for the TSP and the TSD series.




Figure 2: Pulsing Unit: pulsing pattern

3 XC – Eccentricity Compensation

Enables eccentricity compensation for rotational axes with 2 sensors on opposite sides of an encoder disc. The activated option discloses the following Register to activate the compensation independently on *Axis0* and/or *Axis1*.

Axes []. Parameters. Position Controller. Excentricity Compensation

This option is available for the TSP and the TSD series.

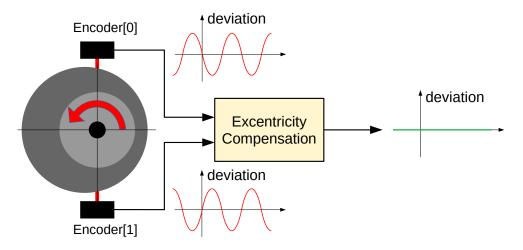


Figure 3: Eccentricity Compensation



Revision History

Version	Date	Editor	Comment
001	2022-03-25	sm	First release
002	2023-04-27	sm	Add Pulsing Unit

Copyright © 2023 Triamec Motion AG Phone +41 41 747 4040
Triamec Motion AG Lindenstrasse 16 Email info@triamec.com
All rights reserved. 6340 Baar / Switzerland Web www.triamec.com

Disclaimer

This document is delivered subject to the following conditions and restrictions:

- This document contains proprietary information belonging to Triamec Motion AG. Such information is supplied solely for the purpose of assisting users of Triamec products.
- The text and graphics included in this manual are for the purpose of illustration and reference only. The specifications on which they are based are subject to change without notice.
- Information in this document is subject to change without notice.